

Summer Retrofit

170724



Agenda



- Newville Abatement
- MS Roof Replacement
- MS Gym Floor
- HS Track & Field
- Pool Refresh
- DAO/Fitness Center & HS Heat Exchanger
- Budget & School Code Update
- Lunch Shaming
- Café Menu Prices
- Power > 2020
- HS Auditorium System

Newville Abatement

Abatement of tile is complete. Presently, the mastic is being removed. First floor is complete, half second floor complete, remainder of 2nd floor mastic removal started 7/24 and is scheduled for completion on 7/26 or 27. The mastic on the ground floor was thicker than the second floor and has added one week to the completion date of the project. Once the work is completed and the air samples are within acceptable levels we will mobilize the custodial staff. We will also review the condition of the bare concrete floors in the classrooms and the need to seal the floors. Any sealer that is used will have to be removed prior to the installation of new flooring in 2018.






MS Roof Replacement

The problems with the insulation board plus a rainy June and July have challenged JM Young's completion schedule. If the weather improves, and there are no more problems with construction materials, completion of the installation of the membrane is scheduled for the middle of September. There will be a couple weeks' worth of other roofing tasks once the membrane is installed. The contractor has advised us that the adhesive used to install the membrane is not harmful, so office staff have returned to the building.



Roof Update – 24 July

- 28 July Front of building both sides to up to the gymnasium to be completed end of this week
- 3 Aug: Professional Roofing services is advising contractor that the metal cap securing membrane on edges is to be completed in this area.
- 11 Aug: JM Young and PRS have been advised that the MS parking lot needs to be completely vacated in anticipation of MS staff returning. All construction material will be moved to back of MS.
- Also advised of times buses will need to access entire loop around middles school, once school begins.



MS Roof (cont.)

JM Young's contracted mason on site July 24 to repoint bricks on chimney and replace flashing on same.




MS Gym Floor

Completed July 12; S&S advises no use of floor until after July 24.



Track & Field



Pool Refresh

- Work began July 24 and includes draining, acid wash, repairs, new heat exchanger and miscellaneous preventative maintenance Contractor to acid wash and repair plaster on site August 7.
- Pool deck power washed July 24. Girls shower walls and floor are being painted.
- New diving board installed.
- Deck tiles repaired by Fluss Flooring.
- Pool is scheduled to be back in service for the start of new school year on August 22.

DAO, Fitness Center & Heat Exchanger

- HB McClure to start heat exchanger install on 26 July
- Trane to replace BCUs in DAO / Fitness Center with new Tracer SC
- Honeywell to quote program integration of Tracer SC units and new heat exchangers.
- More on 7 August

Other

- Hand Dryers Hand dryers are being installed at the DAO, MS gym restrooms, and HS locker room. This project continues to save us money on the purchase of paper towels and is environmentally friendly.
- Fire Monitoring Contract recommendation is to renewed with Siemens at a yearly cost of \$2,310. Clear Choice also submitted a bid of \$3,024.
- Industrial Appraisal Inventory ongoing to update insurance & audit

Commentary: Tom Wolf's double dilemma

Gov. Wolf is in a tough place. He'll soon have to decide what to do with whatever lame-o revenue package the world's worst legislative body sends him to pay for the state's new \$32 billion spending plan, part of a half-baked budget that was supposed to take effect July 1.

Philadelphia Inquirer, July 16, 2017

Budget...sort of

Link to PSBA Comments

SPENDING BILL

- \$100 million increase to BEF (new formula)
- \$25 million increase to SEF (new formula)
- Level-funds transportation (NO cut) ...However...
- \$30 million increase early-childhood education
- Level-funds RTL block grant

Tweaks to the BEF formula...

- Locks in BEF data elements as of June 1 of the preceding school year—PASBO supported; (SEF still an issue)
- Excludes tuition from patrons from "current expenditures" definition
- Includes Philly SUT/cigarette tax revenue in definition of "local tax-related revenue" beginning in 2016-17



SCHOOL CODE BILL HIGHLIGHTS...

Economic Furloughs/LIFO

- Gives authority to furlough employees for economic reasons
- Requires passage of a board resolution
- Furloughs are based on teacher evaluations
- Seniority is used within each bucket

\$20 million increase in EITC/OSTC tax credits

- \$12 million scholarship organizations
- \$6 million educational improvement organizations
- \$4 million pre-kindergarten scholarship organizations

Superintendent contracts

- Requires a board to act on a superintendent's contract 90 days from expiration (currently 150 days)
- If no action, the contract is renewed for a 1 year term (one time only)

Financial Recovery "Light"

- Requires appointment of a financial administrator for a district that receives \$4 million in Educational Access
 Program funding in one year (\$14 million to Erie)
- Financial administrator must develop a financial plan for the district
- Financial administrator assumes control of the board if they do not adhere to plan

PlanCon

- PlanCon moratorium is extended to June 30, 2018
- Bill makes this extension retroactive to July 1, 2017

ESSA State Plan

- Requires consultation with House and Senate Education
 Committees in development of ESSA state plan
- Requires House and Senate Education Committees to have 15 days to review and comment on the plan prior to submission
- Requires PDE to report quarterly on progress towards implementation of the state plan



School board/trustee training

- Requires school board members/charter school trustees to receive 4 hours of training when newly elected/appointed; 2 hours upon re-election/during 5th year of service
- PDE develops training in consultation with PSBA/PASBO to cover: personnel, instruction and academic programs, fiscal management, operations, government, ethics and open meetings
- PDE can approve training programs offered by others

- RTL: Distributes Ready to Learn block grant at 16-17 amounts
- IU Funding: Pays 5.5% of special education appropriation to IUs
- Undistributed Funds: Allows PDE to use up to \$5 million in undistributed funds in 2017-18 for districts in financial distress or financial watch status.
- **Keystone Exams:** Delays the requirement that Keystone Exams be used as a graduation requirement until the 2019-20 school year.
- Reports to the Secretary of Education: Clarifies that PDE can require school district superintendents to submit reports.
- Opioid Education: Requires schools to include information about opioid and prescription drug abuse and prevention in their drug abuse programming.
- Drug and Alcohol Recovery High School Pilot Program: Makes technical changes to delay implementation of the pilot program to 2017-18.
- Agricultural Education: Creates a Commission for Agricultural Education Excellence to assist in developing a plan for agricultural education with the Department of Agriculture and PDE.

Nonpublic School Truancy: Applies the 2016 truancy law to nonpublic schools beginning in the 2018-19.

Prohibits "lunch shaming"

- Requires schools to provide meals to students even if they can't pay
- Requires school to make 2 attempts to contact parents re: application for participation in FRL program if a student owes money for 5 or more meals
- Requires schools to address communications re: money owed to parents, not the student
- Prohibits schools from publicly identifying or stigmatizing a student who cannot pay or who owes money

Lunch Shaming (PASBO update)

Lunch shaming: the language modifies section 1337 of the Public School Code. The new language requires a board of school directors to establish a requirement for schools under its jurisdiction to provide a school food program meal to a student who request one (regardless of whether he/she can pay), unless the student's parent/guardian has specifically provided written permission to the school to withhold a school meal. The current language in that section defines "school food program" as a program under which food is served by any school on a nonprofit basis to children in attendance, including any such program under which a school receives assistance out of funds appropriated by the Congress of the United States. The language does not prohibit a school from offering a student an alternative meal; however, you should consider whether the provision of an alternative meal to a student who cannot pay would violate the section of new language that prohibits a school from identifying or stigmatizing a student who cannot pay for a school meal or who owes money for a school meal.

When a student owes money for 5 or more school meals, the new language requires boards of school directors to make at least 2 attempts to reach the student's parent/guardian to apply for participation in the school food program and allows the school to offer assistance in applying.

The new language also requires school directors to require schools to direct communications regarding money owed by a student to the student's parent/guardian and not to the student. The language expressly allows schools to contact a student's parent/guardian via a letter addressed to the parent/guardian and delivered by the student.

School directors must prohibit a school from publicly identifying or stigmatizing a student who cannot pay for a meal or who owes money for a meal, from requiring a student who cannot pay to perform chores or other work (if chores or other work are required of all students regardless of ability to pay, it is permissible) and from requiring a student to discard a meal after it is served due to the student's inability to pay for it or other prior meals.

Dudget 10

\$12,680,073.40 **\$12,848,136**

\$9,276,956.54

\$9,358,948

Carlisle Area SD

Big Spring SD

Radget 18 – not done yet					SocSec	741,159						
2446						PSERS	3,132,579					
									Total of Major Subsidy	18,065,192		
									Federal Revenue Sources	2017/18	Per KCR	
									IDEA-B	549,500		
									Title I	496,724	429,213	(67,511)
									Title II	107437	94,916	(12,521)
								2017-18	Title IV		10,633	10,633
	2016-17	2017-18 Proposed		2016-17				Proposed	Fed Instruct Subsidy	1,153,661		
	BEF	Proposed BEF	Dollar	Estimated SEF	Proposed SEF	Dollar	%	Ready to Learn Block				
School District	June 1, 2017	June 2017	Increase % Incr	Feb 2017 **	Feb 2017	Increase	Incr	Grant				
Camp Hill SD	\$1,448,699.46	\$1,491,809	\$43,110 3.0%	\$493,194	\$506,753	\$13,559	2.7%	\$99,838				
Cumberland Valley SD	\$10,774,791.84	\$11,042,644	\$267,852 2.5%	\$3,437,827	\$3,476,023	\$38,196	1.1%	\$526,437				
Mechanicsburg Area SD	\$6,394,219.22	\$6,550,488	\$156,269 2.4%	\$1,680,749	\$1,716,759	\$36,010	2.1%	\$338,503				
Shippensburg Area SD	\$9,451,084.61	\$9,640,996	\$189,911 2.0%	\$1,807,141	\$1,848,552	\$41,411	2.3%	\$527,156				
South Middleton SD	\$4,305,663.45	\$4,380,964	\$75,301 1.7%	\$1,004,411	\$1,016,634	\$12,223	1.2%	\$208,431				
East Pennsboro Area SD	\$6,006,809.91	\$6,095,719	\$88,909 1.5%	\$1,323,196	\$1,350,482	\$27,286	2.1%	\$327,237				

\$56,968 2.0%

\$46,330 2.5%

\$2,816,260 \$2,873,228

\$1,862,654 **\$1,908,984**

BSSD 2016=17	\$9,276,956.54	\$1,862,654	\$401,851 \$11,541,462
BSSD 2017-18	\$9,358,948	\$1,908,984	\$401,851 \$11,669,783

\$168,063 1.3%

\$81,991 0.9%

\$128,321

\$589,782

\$401,851

1.1%

Budget

2017/18

9,337,340

1,908,984

1,775,900

401,851

767,379

Major State Subsidies Basic Education Fund (BEF)

Special Education Funding

ABG > RTL

Transportation

PLANCON Subsidy

PA Budget

Spend Auth

9,358,948

1,908,984

401,851

21,608

0

0

Cafe

Meal prices match Chartwells proposal

YB increased due to Chartwells preparat

	Menu Prid			
<u>Meal</u>	2015-16	2016-17	2017-18	
Elem Lunch	\$2.55	\$2.60	\$2.60	
Secondary Lunch	\$2.70	\$2.75	\$2.75	
Adult Breakfast	\$2.25	\$2.50	\$2.50	
Adult Lunch	\$3.60	\$3.75	\$3.75	
Breakfast (all students)	\$1.50	\$1.50	\$1.50	
Milk	\$0.60	\$0.60	\$0.60	
YB/Headstart Lunch	\$5.80	\$2.90	\$3.00	
YB/Headstart Breakfast			\$1.75	



LIU School	Contract ID	Fixed Adder		2018	2019	2020
Bermudian Springs School District	2278858	\$ 0.003720	% Hedged WAP	100% \$ 0.05412	100%	100% \$ 0.05100
Big Springs School District	2278859	\$ 0.003690	% Hedged WAP	100% \$ 0.06016	100% \$ 0.05673	100% \$ 0.05667

& Index Position Summary

\$ 0.05594 \$ 0.05240 \$ 0.05259

2020	& Index Po	sition Sum	mary			, j		nergy
100%	l				Weigh	nted Average Tota		
84 \$ 0.05100		Contract ID	Fixed Adder		2018	2019		2020
•	istrict	2278858	\$ 0.003720	% Hedged	100%	100%		100%
100%	istrict	2278636	\$ 0.003720	WAP	\$ 0.05412	\$ 0.05084	\$	0.05100
73 \$ 0.05667		2278859	\$ 0.003690	% Hedged	100%	100%		100%
		2270033	\$ 0.003030	WAP	\$ 0.06016	\$ 0.05673	\$	0.05667
Central York School Distric	ct	2278860	\$ 0.003590	% Hedged	100%	100%		100%
			*	WAP	\$ 0.06194	\$ 0.05726	\$	0.05809
Chambersburg Area School	ol District	2278882	\$ 0.003060	% Hedged	100%	100%		100%
			_	WAP	\$ 0.04714	\$ 0.04514	\$	0.04454
Conewago Valley School D	District	2278881	\$ 0.003730	% Hedged	100%	100%		100%
				WAP	\$ 0.05125	\$ 0.04863	\$	0.04833
Dover Area School District	t	2278861	\$ 0.003670	% Hedged WAP	100%	100% \$ 0.05257	\$	100% 0.05280
				% Hedged	\$ 0.05615 100%	\$ 0.05257 100%	Ş	100%
Eastern York School Distri	ct	2278862	\$ 0.003660	WAP	\$ 0.05970	\$ 0.05668	Ś	0.05643
					100%	100%	Ş	100%
Fairfield Area School Distr	ict	2278863	\$ 0.003680	% Hedged WAP			Ś	0.05292
					\$ 0.05626 100%	\$ 0.05271	Ş	100%
Fannett- Metal School Dis	trict	2278864	\$ 0.003090	% Hedged WAP	\$ 0.05440	\$ 0.05116	Ś	0.05087
					100%	100%	Ş	100%
Franklin County Career an	d Tech Center	2278865	\$ 0.002050	% Hedged WAP	\$ 0.05191	\$ 0.04977	Ś	0.04921
					100%	100%	Ş	100%
Franklin Learning Center		2278866	\$ 0.002940	% Hedged WAP	\$ 0.05568	\$ 0.05171	Ś	0.05207
				% Hedged	100%	100%	ş	100%
Gettysburg Area School Di	istrict	2278880	\$ 0.003650	WAP	\$ 0.05803	\$ 0.05410	\$	0.05452
				% Hedged	100%	100%	Ą	100%
Greencastle Antrim Schoo	l District	2278867	\$ 0.002810	WAP	\$ 0.05832	\$ 0.05409	\$	0.05449
				% Hedged	100%	100%	Ÿ	100%
Hanover School District		2278868	\$ 0.003700	WAP	\$ 0.05563	\$ 0.05205	Ś	0.05227
				% Hedged	100%	100%	Ÿ	100%
Lincoln Intermediate Unit		2278870	\$ 0.003640	WAP	\$ 0.05731	\$ 0.05354	\$	0.05392
				% Hedged	100%	100%	Y	100%
Northeastern School Distr	ict	2278871	\$ 0.003650	WAP	\$ 0.05670	\$ 0.05300	\$	0.05330
				% Hedged	100%	100%	Y	100%
Northern York County Sch	ool District	2278872	\$ 0.003700	WAP	\$ 0.05512		Ś	0.05191
				% Hedged	100%	100%	<u> </u>	100%
Red Lion Area School Distr	rict	2278873	\$ 0.003680	WAP	\$ 0.05458	\$ 0.05129	\$	0.05139
				% Hedged	100%	100%	Y	100%
School District of the City	of York	2278874	\$ 0.003630	WAP	\$ 0.05628	\$ 0.05277	\$	0.05302
				% Hedged	75%	100%	Ÿ	75%
Tuscarora School District		2278875	\$ 0.002240	WAP	\$ 0.05622	\$ 0.05284	\$	0.05235
				% Hedged	100%	100%	•	100%
Upper Adams School Distr	rict	2278876	\$ 0.003620	WAP	\$ 0.05771	\$ 0.05388	Ś	0.05436
				% Hedged	100%	100%		100%
Waynesboro Area School	District	2278879	\$ 0.002420	WAP	\$ 0.05467	\$ 0.05177	\$	0.05149
				% Hedged	100%	100%	-	100%
West York Area School Dis	strict	2278877	\$ 0.003670	WAP	\$ 0.05680	\$ 0.05319	\$	0.05338
				% Hedged	100%	100%	•	100%
York Suburban School Dist	trict	2278878	\$ 0.003680		4	4 005040		0.05050

Direct Energy Hedge



PJM - Peak Demand Report

Friday, July 21, 2017

Summer	2017	Peak	Demand	to	Date
--------	------	------	--------	----	------

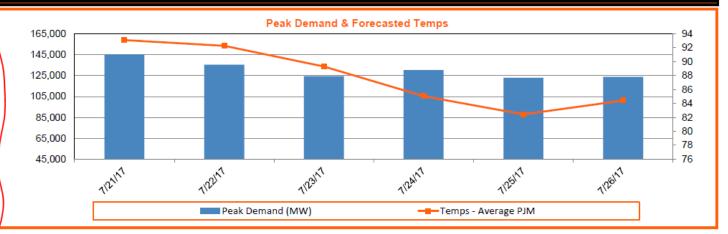
Date	Hour Ending	Peak Demand
7/19/2017	18	146,566
7/20/2017	17	146,103
6/12/2017	18	140,945
7/18/2017	18	139,419
6/13/2017	17	138,603

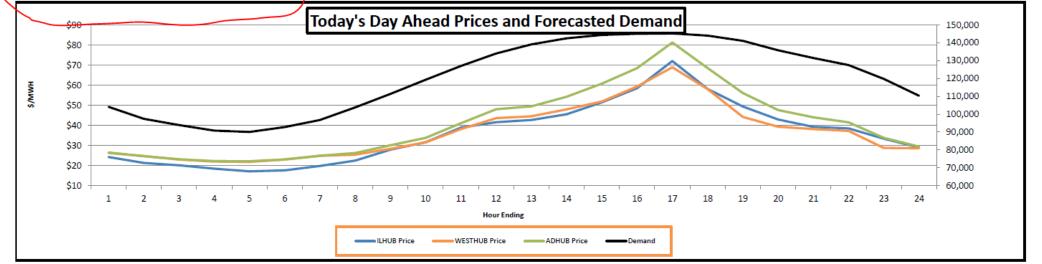
\	Date (Forecasted)	Hour Ending	Peak Hour (Eastern)	Peak Demand MW (Forecasted)	% of 2017 Highest Demand to date	% of 2016 Highest CP Demand	% of 2015 Highest CP Demand	Forecasted High Temperatures: PJM Average
I	Fri, Jul 21, 2017	17	4:00 pm - 4:59 pm	145,206	99%	96%	101%	93
/	Sat, Jul 22, 2017	17	4:00 pm - 4:59 pm	135,342	92%	89%	94%	92
1	Sun, Jul 23, 2017	17	4:00 pm - 4:59 pm	124,501	85%	82%	87%	89
	Mon, Jul 24, 2017	17	4:00 pm - 4:59 pm	130,263	89%	86%	91%	85
I	Tue, Jul 25, 2017	17	4:00 pm - 4:59 pm	122,966	84%	81%	86%	82
	Wed, Jul 26, 2017	18	5:00 pm - 5:59 pm	123,784	84%	81%	86%	84

Summer 2016 PJM 5 Coincident Peaks (5CP)					
Date	Hour Ending	Demand			
8/11/2016	16	151,945			
7/25/2016	16	150,931			
8/12/2016	16	146,889			
7/27/2016	17	144,543			
8/10/2016	17	143,357			

Date	Hour Ending	Demand				
8/11/2016	16	151,945				
7/25/2016	16	150,931				
8/12/2016	16	146,889				
7/27/2016	17	144,543				
8/10/2016	17	143,357				
Common 2045 D IM 5 Coincident Books (50D)						

Summer 2015 PJM 5 Coincident Peaks (5CP)						
Date	Hour Ending	Demand				
7/28/2015	17	143,496				
7/20/2015	17	142,897				
7/29/2015	17	142,291				
9/3/2015	17	141,228				
8/17/2015	15	139,468				







HS Auditorium Sound System

HS Auditorium Sound System Improvements

Issues

- Light board at the control booth (end of life and malfunctioning)
- Sound mixer is functional but out-of-date technology (analog vs. digital)
 - HS elective students should learn the digital technology
- Audio rack on the stage is not secured and wired incorrectly rendering some components of the overall audio system useless or difficult to control
- Stage monitors and hanging mics are not working
- House speakers safety check and re-alignment
- Video projector end of life (very dim in comparison to new technology)







HS Auditorium Sound System	Estimate
Light board components and accessories (ETC Hedgehog)	\$ 8,511
Digital Sound board for production booth (Behringer X32)	\$ 3,593
Projector (NEC Long throw 8000 Lumins)	\$ 5,942
Audio Rack Recable, Lock Down, Provide remote limited access control panels, repair hanging mics	\$ 5,061
Speakers on the auditorium ceiling have shifted and need to be checked for safety and re-adjusted	\$ 1,000
Labor & Installation	\$ 7,560
Total	\$ 31,667

Tentative scheduling is to begin the project between Aug 14-21 with completion in approximately 10 days

Long Term – Summer 2022

- House LED lighting
- Stage LED lighting
- New Curtains
- Rolldown screen
- Move Production Console
- Carpeting

Backup Slides

Wall/Control Booth Remote Volume Controls







Locked/vented front & back doors





Digital Sound Mixer

Lighting Console