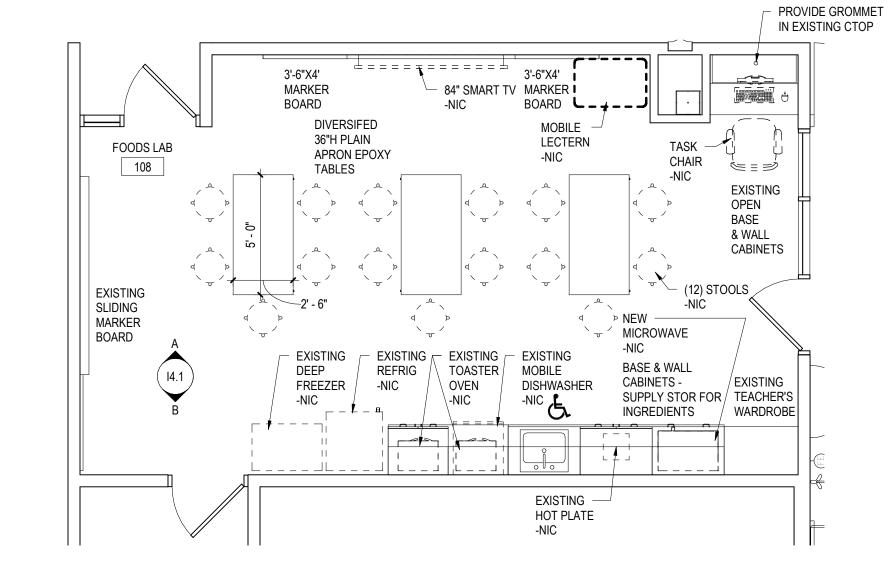


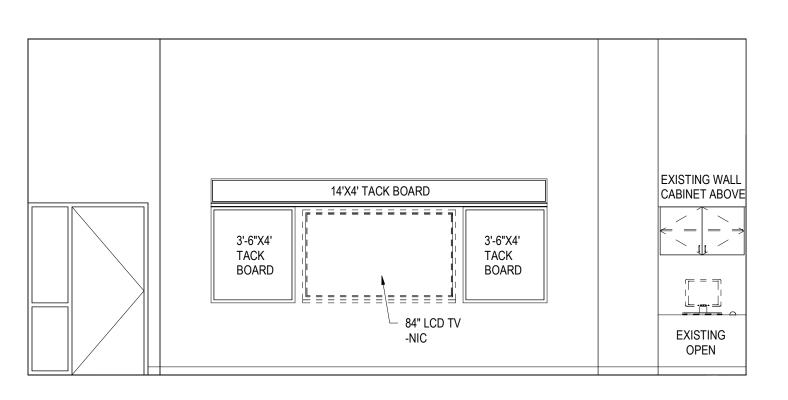
4 GROWLER - 3D

THE UNDERSIGNED IS (ARE) AUTHORIZED BY THE SCHOOL DISTRICT TO REVIEW AND ACCEPT THE DESIGN OF THE BUILDING SPACE(S) REPRESENTED IN THIS DRAWING. ACCEPTANCE INCLUDES SIZE, SHAPE, ROOM LAYOUT, AND CONTENTS, INCLUDING ITEMS NOT IN

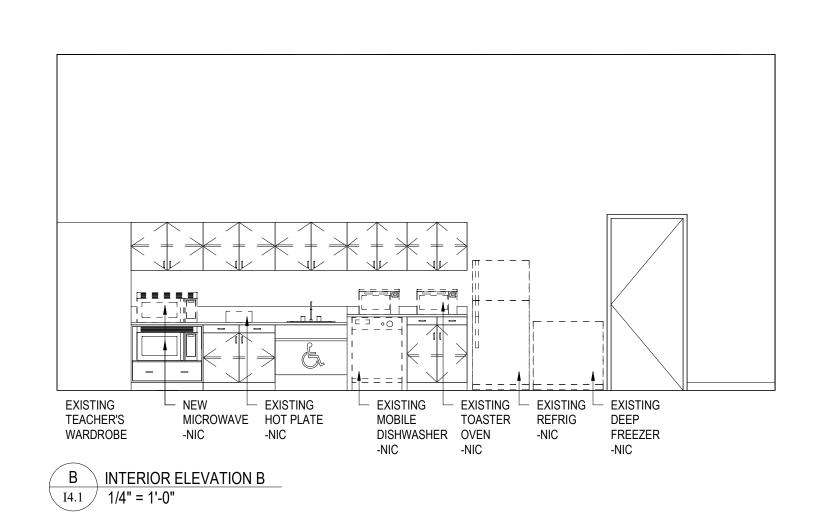
CONTRACT (N.I.C.) ACCEPTANCE INDICATES THAT THE UNDE AUTHORIZING THE ARCHITECT TO IMPLEMENT THE DESIGN II		VITH THE ARCHITECT AND IS
ACCEPTED AS PRESENTED - SIGN	DATE	
PRINT		
ACCEPTED AS PRESENTED - SIGN	DATE	
PRINT		
ACCEPTED W/COMMENTS - SIGN	DATE	
PRINT		
ACCEPTED W/COMMENTS - SIGN	DATE	
PRINT		
<u>COMMENTS</u>		
1		
2		
3		



3 TECHNOLOGY EDUCATION LAB
14.1 1/4" = 1'-0"



A INTERIOR ELEVATION A
I4.1 1/4" = 1'-0"



GENERAL NOTE IN REFERENCE TO 14.1 DRAWING

1. ELECTRICAL CONTRACTOR SHALL DISCONNECT ALL EXISTING EQUIPMENT AND RECONNECT EXISTING AND NEW EQUIPMENT AT FINAL LOCATION. 2. GENERAL CONTRACTOR SHALL INSTALL ALL NEW EQUIPMENT AND RELOCATE ALL EXISTING EQUIPMENT TO TEMPORARY AND/OR FINAL LOCATION PER DRAWINGS AND/OR OWNER.

GENERAL NOTE IN REFERENCE TO 14.1

1. ALL CASEWORK IN TECHNOLOGY EDUCATION SHALL RECEIVE LOCKS.

T. ALL ONGLANDING IN TECHNOLOGY	201 EDGG/MIGH GIT/ALE NEGETVE EGGNG.	
GRADES 9 - 12 MOUNTING HEIGHT SCHEDULE		
MARKER BOARD	3'-0" AFF TO BOTTOM EDGE	
TACK BOARD	3'-0" AFF TO BOTTOM EDGE	
BASE CABINETS	2'-10" AFF TO TOP OF COUNTER	
WALL CABINETS	7'-0" AFF TO TOP OF CABINET	
SMART TV - OWNER PROVIDED/OWNER INSTALLED	3'-0" AFF TO BOTTOM EDGE	

GENERAL NOTES TO APPLY TO ALL 14 DRAWINGS

1. MOUNTING HEIGHT SCHEDULE IS APPLICABLE TO MOST ROOMS. IN INSTANCE WHERE NOTE/DETAILS ON DRAWINGS DO NOT COINCIDE WITH THE SCHEDULE. THE DRAWINGS TAKE

PRECEDENCE. 2. ALL BASE CABINETS SHALL RECEIVE A CONTINUOUS 1-1/4" THICK LAMINATE COUNTERTOP WITH A 4"H BACKSPLASH UNLESS NOTED OTHERWISE. THE DEPTH OF THE COUNTERTOP SHALL EXTEND 3/4" PAST THE DEPTH OF THE BASE CABINET.

3. COUNTERTOPS THAT RETURN INTO A WALL(S) SHALL RECEIVE BACKSPLASH THAT WRAPS CORNER ALONG WALL(S). 4. PROVIDE CHAMFERED EDGE CORNER FOR ALL COUNTERTOPS ADJACENT TO ALL TALL

STORAGE UNITS. 5. WHERE COLUMNS, WINDOWS OR OTHER BUILDING COMPONENTS CONFLICT WITH CASEWORK DIMENSIONAL REQUIREMENTS. FIELD VERIFY DIMENSIONS AND PROVIDE CUSTOM UNIT TO ALLOW PROPER FITTING.

6. ALL EXPOSED ENDS OF CASEWORK SHALL RECEIVE FINISHES END PANELS. 7. LAMINATE COLOR FOR INTERIOR OF OPEN CABINETS SHALL MATCH EXTERIOR LAMINATE

8. STAINLESS STEEL SINKS, FAUCETS, AND BUBBLERS SHALL BE PROVIDED AND INSTALLED BY PLUMBING CONTRACTOR.

9. CASEWORK SPECIFIED AS 'LSI SCIENCE' SHALL RECEIVE EPOXY SINKS, COUNTERTOP WITH 4"H BACKSPLASH UNLESS OTHERWISE NOTED. EPOXY SINKS, FAUCETS AND BUBBLERS SHALL BE PROVIDED AND INSTALLED BY CASEWORK CONTRACTOR. CONNECTIONS SHALL BE PROVIDED

BY PLUMBING CONTRACTOR. 10. ALL VISUAL DISPLAY AREAS (MARKER BOARDS AND/OR TACK BOARDS) 10'-0"W OR LONGER SHALL RECEIVE 2"H MAP RAIL THAT SPANS FROM VERTICAL EDGE TO VERTICAL EDGE.

11. PROVIDE WOOD BLOCKING IN METAL STUD WALLS, PER MANUFACTURER'S RECOMMENDATIONS, TO RECEIVE THE TELEVISION WALL BRACKET. 12. IN ROOMS RECEIVING RESILIENT BASE, ADHERE TO ALL WALLS, BASE CABINET TOE KICKS, AND EXPOSED END PANELS. REFER TO SPECIFICATIONS FOR LOCATION OF 4" AND 6" BASE.

14. TELEPHONE UNITS AND SYSTEMS ARE NOT IN CONTRACT. 15. COORDINATE ALL LARGE SCALE PLANS WITH MECHANICAL, ELECTRICAL AND PLUMBING DRAWINGS.

13. SEE REFLECTED CEILING PLANS FOR LOCATION OF WINDOW TREATMENTS.

16. NIC = NOT IN CONTRACT 17. WHEN DESCRIPTION AND MODEL NUMBER IN CASEWORK AND EQUIPMENT SCHEDULE CONFLICT, THE DESCRIPTION TAKES PRECEDENCE.

18. OPP = OPPOSITE HAND.

ALL REPORTS, PLANS SPECIFICATIONS AND COMPUTER FILES RELATING TO THIS PROJECT ARE THE PROPERTY OF CRABTREE, ROHRBAUGH & ASSOCIATES. CRABTREE ROHRBAUGH & ASSOCIATES RETAINS ALL COMMON LAW, STATUTE AND OTHER RESERVED RIGHTS INCLUDING THE COPYRIGHT THERETO. REPRODUCTION OF THE MATERIAL HEREIN OR SUBSTANTIAL USE WITHOUT WRITTEN PERMISSION OF CRABTREE, ROHRBAUGH & ASSOCIATES VIOLATES THE COPYRIGHT LAWS OF THE UNITED STATES AND WILL BE SUBJECT TO LEGAL PROSECUTION.

© CRABTREE, ROHRBAUGH & ASSOCIATES, INC 2018

REVISIONS 01 MM-DD-YR NAME DESCRIPTION OF CHANGES

LARGE SCALE LAYOUTS GROWLER, CLASSROOM, &

TECHNOLOGY EDUCATION LAB PLOT SCALE: 1/4" = 1'-0" FILENAME:

DECEMBER 27, 2018

3106.2

PROJECT